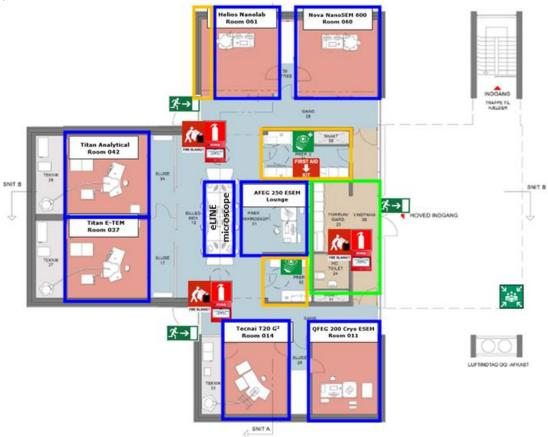
Safety rules - rules to minimize risk of infection

Explicit rules on how to enter the electron microscopy facility are given in the document below. You will also find this sheet posted in Bldg. 314 and 307 on our web page and in LabManager. It will undergo revisions and updates and be adapted to the changing situation. It is therefore extremely important that you look at it each time you enter the electron microscopy facility.

Safety measures for building 314

Version 2.1 (September 29th, 2020)



!!!_If you are suffering from ANY symptoms of the COVID-19 illness you are not to be in the workplace !!!

Rules

- 1 person is preferred to work in each electron microscope room and prep lab, no more than 3 persons are allowed in each room. If more than one person is present in the same room, use of facemasks is required.
- Maintain at least 1 meters physical distance to other people in the building
- Communicate with other users in the lab in order to avoid misunderstandings

1. Entering building 314

- 1. Wash hands with soap in the bathroom
- 2. Use hand sanitizer found at the entrance.
- 3. Clean sample box with 70% ethanol

2. In the Prep lab

- 1. One person at a time is preferred in the prep lab. If more than one person is in the same room, use of facemasks is required.
- 2. Be aware that most users have to use the prep lab to some extent. Be quick about your business without rushing.
- 3. Communicate when you see other people needing the prep lab in order to maintain physical distance.
- 4. Before starting experiment, clean workstation with 70% ethanol which can be found in the middle area.
- 5. After finishing experiment, clean workstation with 70% ethanol which can be found in the middle area.

3. At microscope

Starting your experiment

- 1. Clean workstation and binoculars (if present) with 70 % ethanol which can be found in the middle area
- 2. Work on your experiment

Finishing your experiment:

- 1. Transfer data to personal network storage
- 2. Clean workstation and binoculars (if present) with 70 % ethanol which can be found in the middle area

4. After using the restroom

1. Wash hands with soap and finish using hand sanitizer

5. Exiting building 314

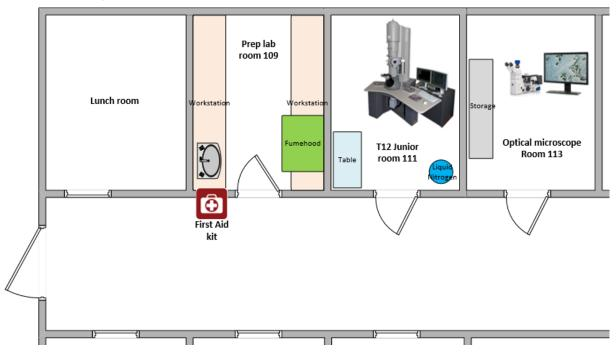
- 1. Clean your box and tools with 70% ethanol
- 2. Remove face mask (if used) and put in the appropriate bin
- 3. Wash hands with soap and finish using hand sanitizer at the exit

6. Support

1. Use the Teams channel for the microscope to ask for help/support online (you will be added to the respective Teams channels, when permitted access to 314)

Safety measures for building 307

Prep lab room 109, T12 Junior room 111 and room 113



!!!_If you are suffering from ANY symptoms of the COVID-19 illness you are not to be in the workplace!!!

Rules:

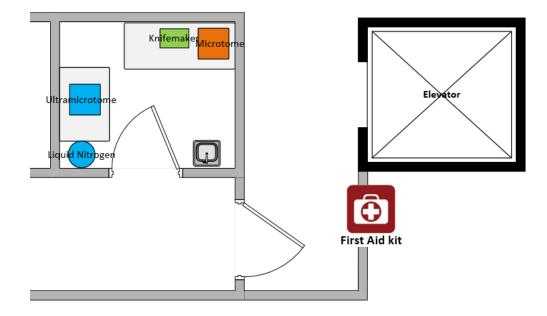
• 1 person is preferred to work in the prep lab and microscope rooms. If two persons need to be in the same room, use of facemasks is required. The maximum number of allowed persons in the room is 3.

The procedure is as follows:

- 1. Enter prep lab room 109
- 2. Wash hands with soap and finish with hand sanitizer
- 3. Disinfect personal belonging (sample box, tools) with 70% ethanol
- 4. Point 1-4 applies to room 109, room 111 and room 113
- 5. **Before** starting experiment, clean workstation with 70% ethanol
- 6. After finishing experiment, clean workstation with 70% ethanol
- 7. Dispose face mask (if used) in trash can
- 8. Wash hands with soap and finish with hand sanitize in room 109

Safety measures for building 307

Ultramicrotome basement room 906



Rules:

• 1 person is preferred to work in the ultramicrotome room. If two persons need to be in the same room, use of facemasks is required. The maximum number of allowed persons in the room is 2.

The procedure is as follows:

- 1. Enter ultramicrotome room
- 2. Wash hands with soap and finish with hand sanitizer
- 3. Disinfect personal belonging (sample box, tools) with 70% ethanol
- 4. Before starting experiment, clean workstation with 70% ethanol
- 5. After finishing experiment, clean workstation with 70% ethanol
- 6. Dispose face mask (if used) in trash can
- 7. Wash hands with soap and finish with hand sanitizer